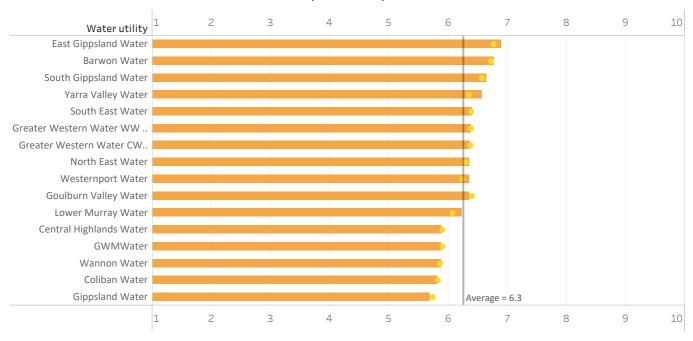
Customers rate their water business

November 2020 to July 2021

Value for money

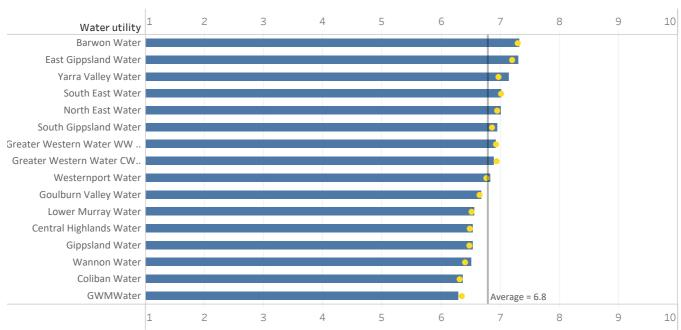
(score out of 10)



The yellow dots show August 2020 to April 2021 results. The bars show November 2020 to July 2021 results.

Reputation in the community

(score out of 10)

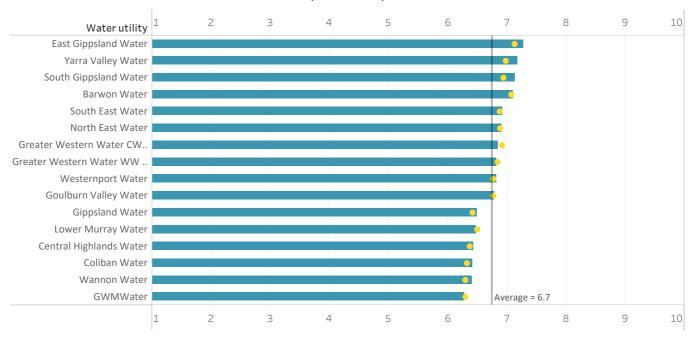


Customers rate their water business

November 2020 to July 2021

Level of trust

(score out of 10)



The yellow dots show August 2020 to April 2021 results. The bars show November 2020 to July 2021 results.

Overall satisfaction

(score out of 10)

