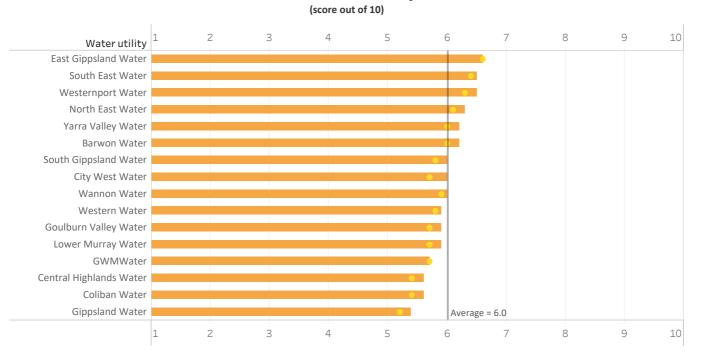
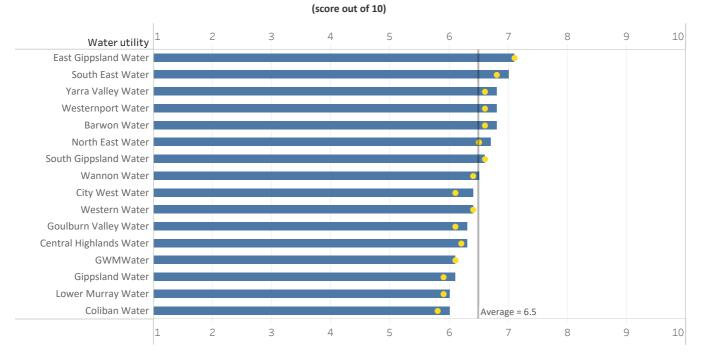
## Customers rate their water business May 2019 to March 2020

Value for money



The yellow dots show January 2019 to November 2019 results. The bars show May 2019 to March 2020 results.

## **Reputation in the community**

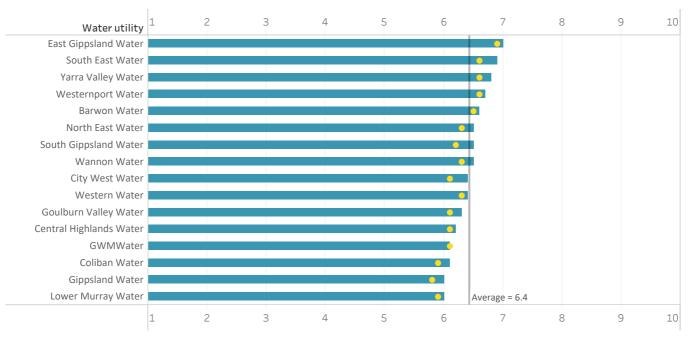


## Customers rate their water business

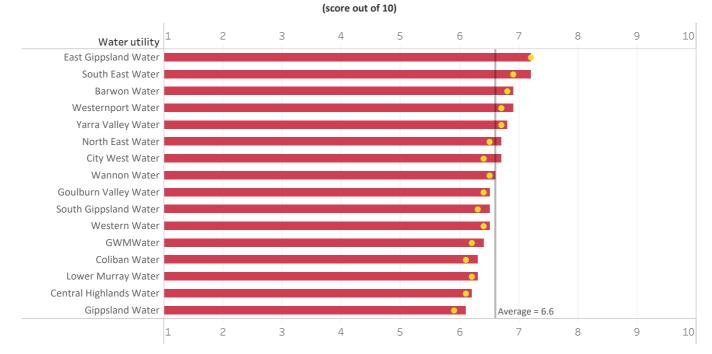
May 2019 to March 2020

## **Level of trust**

(score out of 10)



The yellow dots show January 2019 to November 2019 results. The bars show May 2019 to March 2020 results.



**Overall satisfaction**