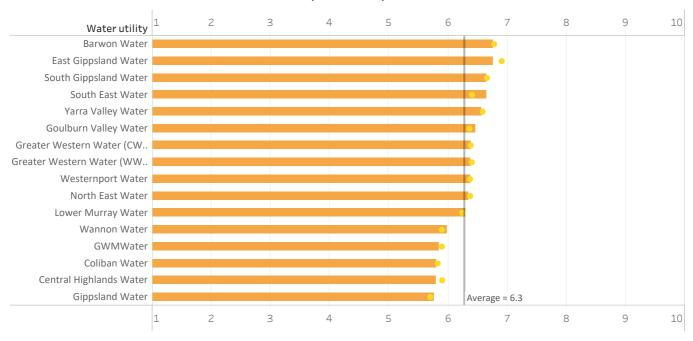
# Customers rate their water business

### February 2021 to October 2021

### Value for money

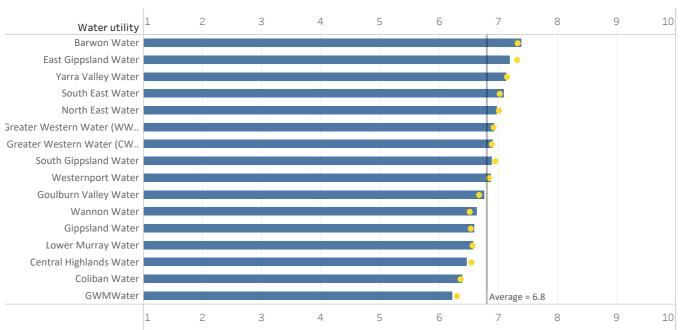
(score out of 10)



The yellow dots show November 2020 to July 2021 results. The bars show February 2021 to October 2021 results.

# Reputation in the community

(score out of 10)

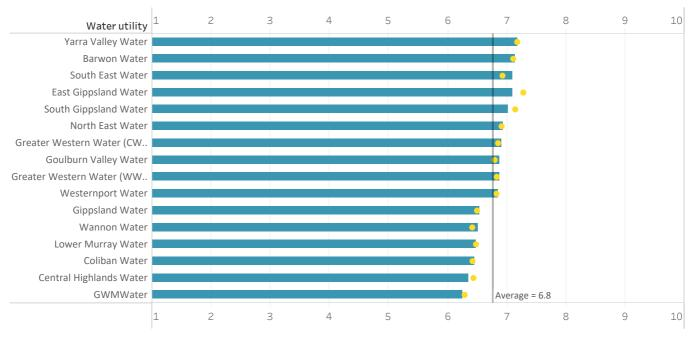


# Customers rate their water business

#### February 2021 to October 2021

#### **Level of trust**

(score out of 10)



The yellow dots show November 2020 to July 2021 results. The bars show February 2021 to October 2021 results.

#### **Overall satisfaction**

(score out of 10)

