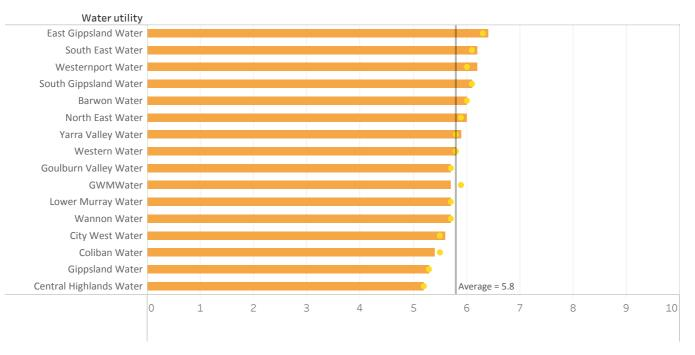
Customers rate their water business June 2018 to May 2019

Value for money

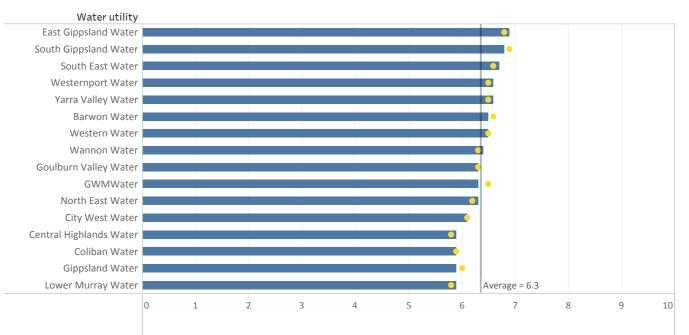




The yellow dots show March 2018 to February 2019 results. The bars show June 2018 to May 2019 results.

Reputation in the community

(score out of 10)

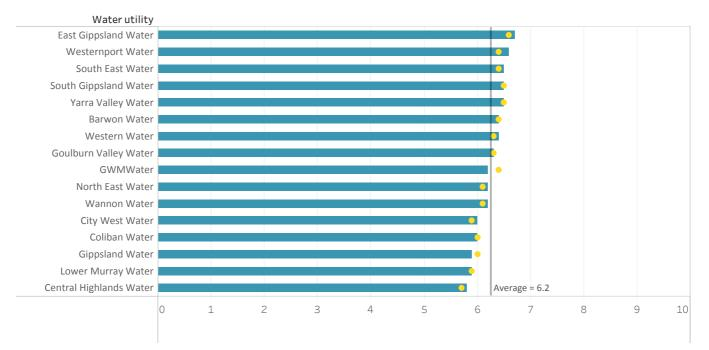


Customers rate their water business

June 2018 to May 2019



(score out of 10)



The yellow dots show March 2018 to February 2019 results. The bars show June 2018 to May 2019 results.

Overall satisfaction

(score out of 10)

